

## TDI TURBOTWIN™ Model T100-F

## TURBOTWIN™ Model T100-F ENGINE AIR STARTERS

 The TDI TURBOTWIN T100-F starter is suitable for starting either gas or diesel models up to 50 liters (3000 CID). see installation and selection guidelines. This includes Caterpillar 3412, Cummins NVH-1200 series, Detroit Diesel 16V92 and 8V149 engines. **APPLICATION VERSATILITY** 

The turbine motor used in the model T100-F is the same rugged design used in the complete line of *TurboTwin* starters. Properly installed, the *TurboTwin* motor is highly resistant to damage caused by wet or hard contaminated drive air/gas.

CONTAMINATED SUPPLY AIR/GAS

• Installation requires only a starter relay valve (recommend TDI TURBOVALVE), and operation within each starter model recommended maximum pressure. The T100-F features modular construction and individual parts are easily serviced. This provides T100-F users with simple and low cost starter repair and overhaul in the future. The T100-F air starter requires no control lines or electrical wiring for its operation, therefore the unit is ideal for remote start or "black" start conditions or applications.

**SIMPLICITY** 

The T100-F's efficient twin-turbine motor now delivers more torque using less air/gas than
previous starter designs. The T100-F is offered in both standard pressure (6 nozzle) and
low pressure (12 nozzle) versions.

LOW AIR
CONSUMPTION

The gear train and bearings are factory grease-packed for the life of the starter, therefore
it requires no maintenance. There are no rubbing parts, so there is no external lubrication
required. Lubricator problems, installation expense, system maintenance, and the messy
and hazardous oil film around the starter exhaust can be eliminated.

NO MAINTENANCE DESIGN and ENVIRNOMENTALLY SAFE

• TURBOTWIN T100-F starters are constructed from durable, corrosion resistant, and high quality materials. Major components are made from high strength aluminum or steel alloy. As with all TURBOTWIN T100 Series starters, there are no plastic parts inside.

HEAVY DUTY CONSTRUCTION

 The T100-F can be used over a wide range of drive pressures from 30 psig (2 BAR) to 150 psig (10 BAR). It is suitable for operation on either compressed air or natural gas. The lightweight, 42 Lb. (19 KG) unit is capable of delivering over 44 HP (33 kW) of cranking power at only 150 psig (10 BAR).

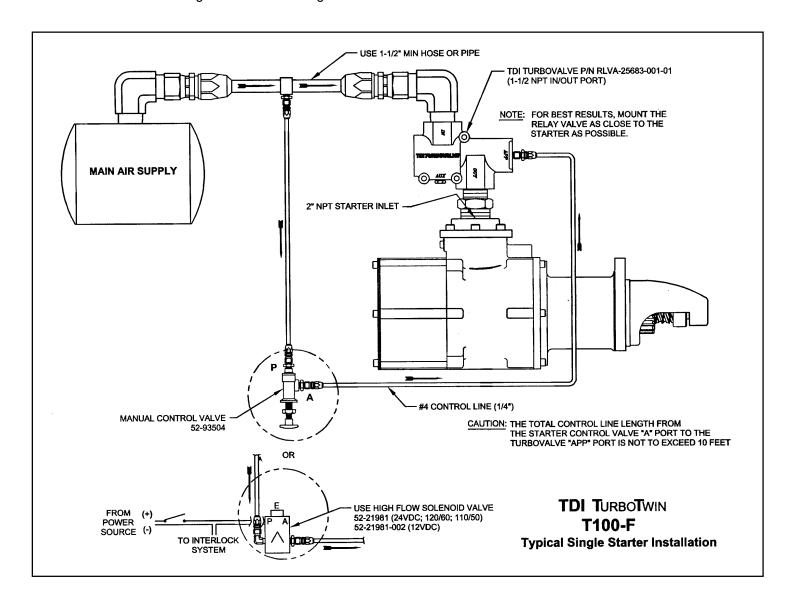
**BROAD RANGE of OPERATION** 

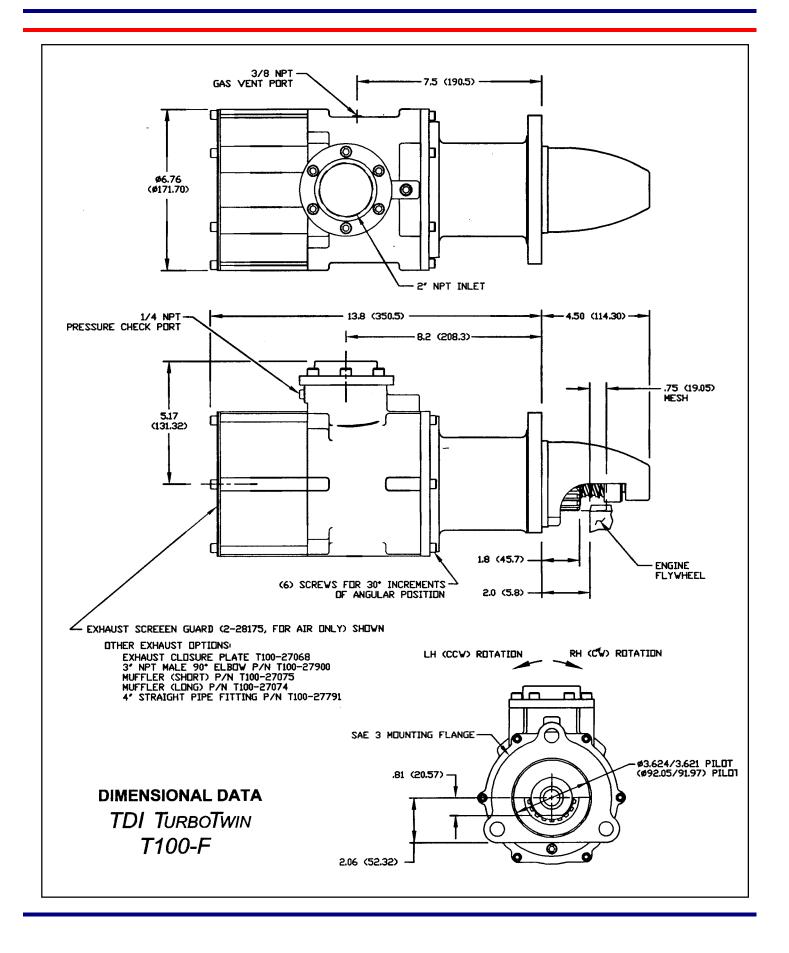
• The high horsepower of the turbine air motor combined with a planetary gear speed reducer results in a very efficient and reliable unit. A pair of axial flow turbines coupled to a planetary gear reduction set powers the *TurboTwin* T100-F. The T100-F models incorporate an inertia drive coupled to the starter gearbox drive train to provide a means of engaging and disengaging the pinion from the engine ring gear.

DESCRIPTION OF OPERATION

• Tech Development Inc. introduced the first turbine technology for starting industrial engines in 1979. The *TurboTwin* T100-F starters feature an innovative and more reliable turbine motor than anything on the market today. The *TurboTwin* T100-F is the result of TDI's continuing turbine starter design innovations.

DEVELOPMENT HISTORY

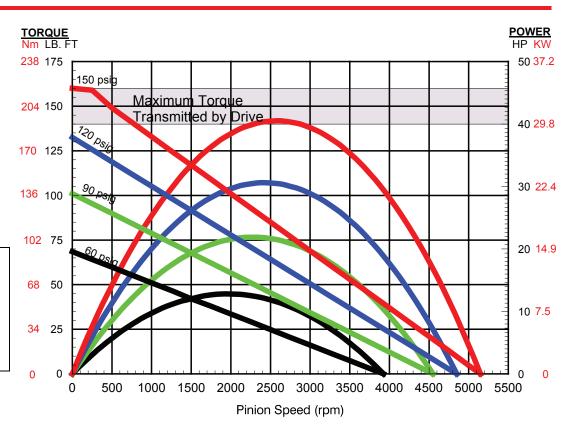




## TDI *TURBOTWIN*T100-F PERFORMANCE CURVES

Model: T106-F 6 Nozzles 70° F Compressed Air 7.5:1 Gear Ratio

**INLET** FLOW FLOW Pressure (Scfm) (Nm3/h) 60 PSIG 310 527 90 PSIG 430 731 120 PSIG 935 550 150 PSIG 680 1156





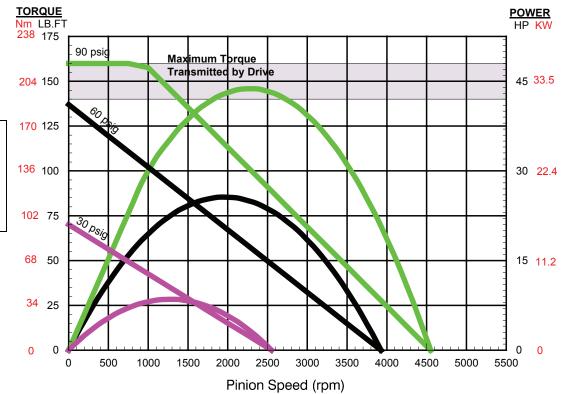
 INLET
 FLOW
 FLOW

 Pressure
 (Scfm)
 (Nm3/h)

 30 PSIG
 370
 629

 60 PSIG
 610
 1037

 90 PSIG
 860
 1462



## RI Mann & Associates Inc.

Engine Controls & Panels/Compressor Parts

860 North 9th Avenue, Brighton, CO 80603 Ph: (303) 659-5139 Fax: (303) 659-5309 www.rjmann.com